
# English Picture Dictionary for Kids: The Ultimate Guide to Building Vocabulary and Fluency

Learning a new language can be a daunting task, especially for children. English, with its complex grammar and vast vocabulary, can seem particularly challenging for young learners. However, there is a fun and effective way to help kids build their English vocabulary and fluency: picture dictionaries.

Picture dictionaries are visual dictionaries that use images to represent words. They are a great way for kids to learn new words in context, and they can be used to teach a wide range of vocabulary, from basic nouns and verbs to more complex adjectives and adverbs.



## English Picture Dictionary for kids: A board game, colors, numbers, shapes, ABC, first words and phrases

by Natalia Long

★★★★ 5 out of 5
Language : English
File size : 11044 KB
Text-to-Speech : Enabled
Print length : 19 pages
Lending : Enabled
Screen Reader : Supported



There are many different types of picture dictionaries available, each with its own unique features. Some dictionaries are organized by topic, such as

animals, food, or clothing. Others are organized alphabetically, or by part of speech. Some dictionaries even include interactive features, such as games and quizzes, to help kids learn new words.

When choosing a picture dictionary for your child, it is important to consider their age and learning style. Younger children may prefer dictionaries with simple images and fewer words, while older children may benefit from dictionaries with more complex images and more detailed definitions.

Once you have chosen a picture dictionary, you can start using it to help your child learn new words. Here are a few tips for using a picture dictionary with kids:

- Start with simple words. Don't overwhelm your child with too many new words at once. Start with simple words that they are already familiar with.
- Use the images to help your child understand the meaning of the words. Point to the images and talk about what they represent. This will help your child to make the connection between the words and the objects they represent.
- Use the definitions to help your child understand the nuances of the words. Definitions can provide additional information about the meaning of a word, such as its part of speech or its synonyms and antonyms.
- Make it fun! Learning new words should be enjoyable for kids. Play games with the dictionary, or use it to tell stories. The more fun your child has, the more likely they are to remember the words they learn.

Picture dictionaries are a valuable tool for helping kids build their English vocabulary and fluency. By using a picture dictionary, you can make learning new words fun and engaging for your child.

#### **Benefits of Using a Picture Dictionary for Kids**

There are many benefits to using a picture dictionary for kids, including:

- Improved vocabulary: Picture dictionaries help kids to learn new words in context, which can help them to develop a strong vocabulary.
- Increased fluency: Picture dictionaries can help kids to develop fluency in English by providing them with the visual support they need to understand and use new words.
- Enhanced comprehension: Picture dictionaries can help kids to improve their comprehension skills by providing them with visual representations of the words they are reading.
- Increased motivation: Picture dictionaries can help to motivate kids to learn new words by making learning fun and engaging.

#### How to Choose the Right Picture Dictionary for Your Child

When choosing a picture dictionary for your child, it is important to consider the following factors:

- Age: Choose a dictionary that is appropriate for your child's age and developmental level.
- Learning style: Consider your child's learning style when choosing a dictionary. Some dictionaries are more visual, while others are more text-heavy.

 Interests: Choose a dictionary that includes topics that your child is interested in. This will help to make learning new words more enjoyable for them.


#### **Tips for Using a Picture Dictionary with Kids**

Here are a few tips for using a picture dictionary with kids:

- Start with simple words. Don't overwhelm your child with too many new words at once. Start with simple words that they are already familiar with.
- Use the images to help your child understand the meaning of the words. Point to the images and talk about what they represent. This will help your child to make the connection between the words and the objects they represent.
- Use the definitions to help your child understand the nuances of the words. Definitions can provide additional information about the meaning of a word, such as its part of speech or its synonyms and antonyms.
- Make it fun! Learning new words should be enjoyable for kids. Play games with the dictionary, or use it to tell stories. The more fun your child has, the more likely they are to remember the words they learn.

Picture dictionaries are a valuable tool for helping kids build their English vocabulary and fluency. By using a picture dictionary, you can make learning new words fun and engaging for your child.


English Picture Dictionary for kids: A board game, colors, numbers, shapes, ABC, first words and phrases



by Natalia Long

★★★★ 5 out of 5
Language : English
File size : 11044 KB
Text-to-Speech : Enabled
Print length : 19 pages
Lending : Enabled
Screen Reader : Supported





### Benefits of Corporal Punishment: A Review of the Literature

Corporal punishment is a form of physical discipline that involves the use of force to inflict pain on a child. It is a controversial topic, and there is much debate about its...



## The Premier Package: Candace Quickies - A Comprehensive Review of the Ultimate Do-It-Yourself Cleaning Solution

Candace Quickies is a revolutionary do-it-yourself cleaning solution that has taken the home cleaning industry by storm. With a deep...