
## The Best Guide On How To Effectively Raise And Breed Russian Tortoise



RUSSIAN TORTOISE CARE: The Best Guide On How To Effectively Raise And Breed Russian Tortoise.





Russian tortoises (Testudo horsfieldii) are a popular choice for pet reptiles due to their docile nature and relatively low-maintenance care requirements. However, successfully raising and breeding Russian tortoises requires a good understanding of their specific needs and behaviors.

This comprehensive guide will provide you with everything you need to know about Russian tortoises, from their care and feeding to breeding and raising their hatchlings. Whether you're a first-time tortoise owner or an experienced breeder, this guide will help you ensure that your tortoises thrive.

#### **Enclosure and Housing**

Russian tortoises require a secure and spacious enclosure that meets their specific temperature, humidity, and lighting needs. The enclosure should be large enough to allow the tortoise to move around freely, bask in the sun, and retreat to a cool, humid hideout.

The ideal enclosure size for an adult Russian tortoise is at least 4' x 8' x 2', with a height that allows the tortoise to fully extend its neck. The enclosure should be made of a durable material that can withstand the tortoise's digging and climbing attempts.

The enclosure should be divided into two sections: a warm zone and a cool zone. The warm zone should have a basking area with a temperature of 90-95°F (32-35°C) and a humidity of 30-40%. The cool zone should have a temperature of 75-80°F (24-27°C) and a humidity of 50-60%.

The basking area should be equipped with a heat lamp and a UVB light. The UVB light is essential for the tortoise's metabolism and bone development. The cool zone should be equipped with a hideout that provides the tortoise with a dark, humid place to retreat to.

#### **Diet and Nutrition**

Russian tortoises are herbivores and their diet should consist of a variety of leafy greens, vegetables, and fruits. The best diet for a Russian tortoise is one that is high in fiber and low in protein. Some good food options for Russian tortoises include:

- Leafy greens: romaine lettuce, kale, collard greens, dandelion greens
- Vegetables: carrots, sweet potatoes, green beans, bell peppers

Fruits: apples, bananas, grapes, melons

Russian tortoises should also be offered a calcium supplement two to three times per week. The calcium supplement can be sprinkled on their food or offered in a separate dish.

#### **Breeding and Raising Hatchlings**

Russian tortoises reach sexual maturity at around 5-7 years of age.

Breeding should not be attempted until the tortoises are fully mature. The breeding season for Russian tortoises typically runs from March to May.

To breed Russian tortoises, you will need a male and female tortoise that are both healthy and sexually mature. The tortoises should be introduced to each other in a neutral enclosure. If the tortoises are receptive to each other, they will mate. The female tortoise will lay her eggs 2-3 weeks after mating.

The eggs should be incubated at a temperature of 82-86°F (28-30°C) and a humidity of 60-70%. The incubation period is typically 60-90 days.

Once the eggs hatch, the baby tortoises should be placed in a separate enclosure and provided with the same care as adult tortoises. The baby tortoises will begin to eat on their own after a few days.

#### **Health and Common Problems**

Russian tortoises are generally hardy animals, but they can be susceptible to a number of health problems, including:

Respiratory infections


- Digestive problems
- Shell rot
- Metabolic bone disease

Many of these health problems can be prevented by providing your tortoise with proper care and nutrition.

If you notice any signs of illness in your tortoise, it is important to take it to a veterinarian as soon as possible.

Russian tortoises can make excellent pets if they are provided with the proper care and attention. This guide has provided you with the essential information you need to know about raising and breeding Russian tortoises. By following these tips, you can help your tortoise thrive for many years to come.


Copyright © 2023. All rights reserved.



RUSSIAN TORTOISE CARE: The Best Guide On How To Effectively Raise And Breed Russian Tortoise.







### **Benefits of Corporal Punishment: A Review of the Literature**

Corporal punishment is a form of physical discipline that involves the use of force to inflict pain on a child. It is a controversial topic, and there is much debate about its...



# The Premier Package: Candace Quickies - A Comprehensive Review of the Ultimate Do-It-Yourself Cleaning Solution

Candace Quickies is a revolutionary do-it-yourself cleaning solution that has taken the home cleaning industry by storm. With a deep...