
The Fishing and Trapping Survival Tin: A Comprehensive Guide to Wilderness Survival

The Fishing and Trapping Survival Tin is a compact and portable kit that contains everything you need to survive in the wilderness. It includes fishing gear, trapping gear, and a variety of other essential supplies. This article will provide a comprehensive overview of the contents of the tin, as well as tips on how to use it effectively.



The Fishing and Trapping Survival Tin (Survivor Series

Book 5) by Samuel Pepys

★ ★ ★ ★ 4.2 out of 5 Language : English File size : 1958 KB Text-to-Speech : Enabled Screen Reader : Supported Enhanced typesetting: Enabled Word Wise : Enabled Print length : 9 pages Lending : Enabled



Contents of the Tin

The Fishing and Trapping Survival Tin contains the following items:

- Fishing line
- Fish hooks
- Lures

- Sinkers
- Bobbers
- Trapping wire
- Trapping snares
- Trapping bait
- Fire starter
- First aid kit
- Water purification tablets
- Food rations

How to Use the Tin

The Fishing and Trapping Survival Tin is easy to use. Simply open the tin and remove the contents. The fishing gear can be used to catch fish in lakes, rivers, or streams. The trapping gear can be used to catch small animals, such as rabbits, squirrels, or birds. The other supplies can be used to start a fire, treat injuries, purify water, and provide food.

Fishing

To fish with the Fishing and Trapping Survival Tin, simply tie a hook to the end of the fishing line and bait it with a lure. Cast the line into the water and wait for a fish to bite. When you feel a tug on the line, reel in the fish and remove it from the hook.

Trapping

To trap an animal with the Fishing and Trapping Survival Tin, simply set a snare or trap in an area where the animal is likely to travel. Bait the trap with food and wait for the animal to be caught. When the animal is caught, dispatch it quickly and humanely.

Other Supplies


The other supplies in the Fishing and Trapping Survival Tin can be used for a variety of purposes. The fire starter can be used to start a fire, the first aid kit can be used to treat injuries, the water purification tablets can be used to purify water, and the food rations can be used to provide food.

Tips for Using the Tin

Here are a few tips for using the Fishing and Trapping Survival Tin effectively:

- Be sure to practice using the fishing and trapping gear before you go into the wilderness.
- Choose a good location to set your traps or snares.
- Be patient when fishing or trapping.
- Use the other supplies in the tin wisely.

The Fishing and Trapping Survival Tin is a valuable tool for anyone who spends time in the wilderness. It provides everything you need to survive in the wilderness, including fishing gear, trapping gear, and a variety of other essential supplies. By following the tips in this article, you can use the tin effectively to help you survive in the wilderness.



The Fishing and Trapping Survival Tin (Survivor Series

Book 5) by Samuel Pepys


★★★★★ 4.2 out of 5
Language : English
File size : 1958 KB
Text-to-Speech : Enabled

Screen Reader

Enhanced typesetting: Enabled
Word Wise : Enabled
Print length : 9 pages
Lending : Enabled



: Supported



Benefits of Corporal Punishment: A Review of the Literature

Corporal punishment is a form of physical discipline that involves the use of force to inflict pain on a child. It is a controversial topic, and there is much debate about its...



The Premier Package: Candace Quickies - A Comprehensive Review of the Ultimate Do-It-Yourself Cleaning Solution

Candace Quickies is a revolutionary do-it-yourself cleaning solution that has taken the home cleaning industry by storm. With a deep...